

ECO EPD 00001148

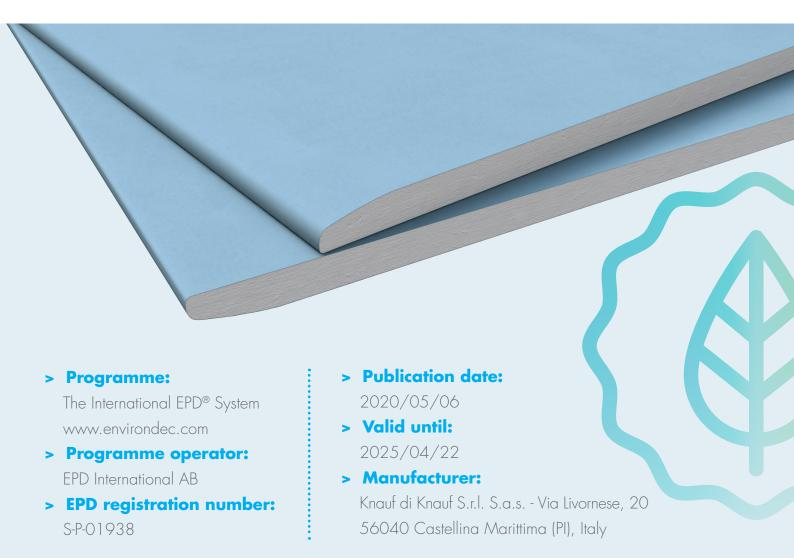


N° VERIFICATION: S-P-01938

ENVIRONMENTAL PRODUCT DECLARATION

In accordance with ISO 14025 and EN 15804 for:

12.5 mm Plasterboard Knauf DIAMANT







1. GENERAL INFORMATION

Manufacturer: Knauf di Knauf S.r.l. S.a.s.

Programme used: The International EPD® System. For more information see www.environdec.com

EPD registration number/declaration number: S-P-01938

Product / product family name and manufacturer represented: DIAMANT plasterboard, manufactured

by Knauf di Knauf S.r.l. S.a.s.

Product description and use: DIAMANT plasterboard is made up of a gypsum core (calcium sulphate dihydrate) with additive and a paper liner. DIAMANT plasterboard is designed for use in the residential sector.

Declaration issued: 2020/04/22

Valid until: 2025/04/22

Owner of the declaration: Knauf di Knauf S.r.l. S.a.s. - Via Livornese 20, 56040 Castellina

Marittima (PI), Italy. Tel. 050 69211 - Fax 050 692301, knauf@knauf.it.

EPD prepared by: Ergo s.r.l, www.ergosrl.net

Scope: The LCA is based on 2018 production data for Castellina Marittima manufacturing site in Italy for 12.5 mm DIAMANT. This EPD covers information modules A1 to C4 (cradle to gate with option) as defined in EN 15804:2014 for DIAMANT sold and used in Europe. The use stage (B1-B7) was not considered in this study.

Functional unit/declared unit: The declared unit (DU) is 1 m² of gypsum-based plasterboard.

CEN standard EN 15804 served as the core PCR ^a										
PCR:	PCR 2012:01 Construction products and construction services, Version 2.3.									
Product group classification:	The UN CPC code of the product is 314 Boards and panels.									
PCR review was conducted by:	The Technical Committee of the International EPD® System. Chair: Massimo Marino. email: info@environdec.com									
Independent verification of the declaration and data, according to ISO 14025:	☐ EPD process certification ☑ EPD verification									
Third party verifier:	RINA Services S.p.A.Via Corsica 12, Genova -Italy, Tel +39 010-5385306, www.rina.org ACCREDIA Registration number:001H REV. 17									
Accredited or approved by:	The International EPD® System									

^aProduct Category Rules

According to EN 15804, EPDs of construction products may not be comparable if they do not comply with this standard. It should be noted that EPDs within the same product category from different programs may not be comparable.





2. ABOUT THE COMPANY

Knauf is one of the world's leading manufacturers of modern insulation materials, dry lining systems, plasters and accessories, thermal insulation composite systems, paints, floor screed, floor systems, and construction equipment and tools. With 150 production facilities and sales organizations in over 86 countries, 27,500 employees worldwide, and sales of 6.5 billion Euro (in 2016), the Knauf Group is without doubt one of the big players on the market – in Europe, the USA, South America, Russia, Asia, Africa, and Australia.

The company's headquarter in Italy is in Castellina Marittima (Pisa). Currently, the Castellina Marittima plant has a global area of 90,000 square meters, covers an area of 30,000 square meters and owns more than 100 hectares of quarries. The products manufactured in Knauf plant in Castellina Marittima are plasterboard, steel profiles required for the implementation of the plasterboards, ceilings, stucco and impregnators.

3. PRODUCT INFORMATION

3.1 Product description

Knauf DIAMANT plasterboard is gypsum board consisting of an aerated gypsum core, armed with mineral fibers, encased in and firmly bonded to strong paper liners. Knauf DIAMANT plasterboards are extremely robust, moisture and fire resistant and are ideal for the construction of partitions, walls, attic coverings and internal coating. DIAMANT plasterboards are used for the residential area as well as for schools, hospitals and public places. Knauf DIAMANT plasterboard is available in size 12.5 mm.

3.2 Technical data

Technical data referred to Knauf DIAMANT plasterboard are given in Table 1.

Table 1 - Technical information.

Product identification	DIN 18180 GKFI UNI EN 520 DFH2IR							
Nominal density	The assumed density is 1000 kg/m³							
Thermal conductivity	0.25 W/mk							
Class of reaction to fire performance (according to EN 13501:1)	Building material class: A2 Burning droplets: s1 Smoke gas development: d0							





3.3 Delivery Status

The EPD refers to 12.5 mm thick Knauf DIAMANT plasterboard.

3.4 Base materials / Ancillary materials

Plasterboards covered by this EPD are made from:

- gypsum: up to 96% - cardboard: up to 2%

- additives (including starch, glass fibers and foaming agent, additive for core cohesion): less than 2%

Knauf DIAMANT plasterboards do not contain SVHC (Substances of Very High Concern). No additives used are classed as substances of concern; substances are not listed specifically to protect proprietary information.

3.5 Packaging

Plasterboards Knauf DIAMANT are piled up on pallets, and are protected against damage by strapping tape (polyethylene). Packing materials are externally recovered/disposed of.

3.6 Recycled material

Board liner for the covering of gypsum core is produced from 100% recycled waste paper and is supplied by truck from the German and Spanish manufacturing sites. The DIAMANT manufacturing process uses a part of recovered gypsum derived from production wastes and dust from the filtration plants.

3.7 Re-use phase

Once plasterboards Knauf DIAMANT are installed, they are not suited for re-use in an unchanged way. Prior to collection, plasterboards Knauf DIAMANT should be separated from other used building materials.

3.8 Disposal

Knauf DIAMANT plasterboards have to be disposed of in compliance with the following waste codes of the European Waste Catalogue /EWC/: 17 08 02 gypsum-based construction materials.





3.10 Manufacture

Knauf DIAMANT plasterboard is manufactured using a continuous production process, showed in the Figure 1 below:

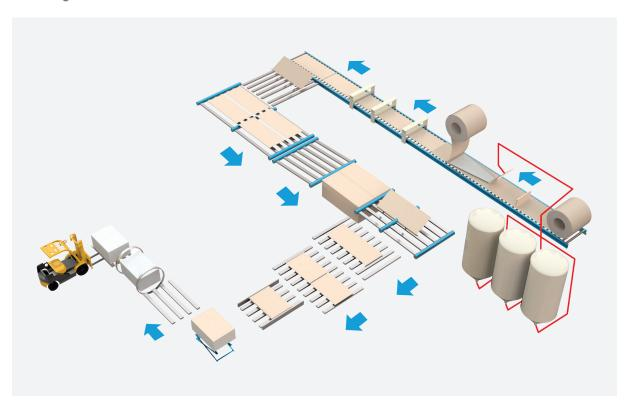


Figure 1 - Gypsum board manufacturing process.

Raw materials are homogeneously mixed to form a gypsum slurry that is spread via hose outlets onto a paper liner on a moving belt conveyor. A second paper line is fed onto the production line from above to form the plasterboard. The plasterboard continues along the production line where it is finished, dried and cut to size.

3.11 Environment and Health during manufacture

At Knauf, Health and Safety is a core value. The Company's aim is always to be injury-free. A target of zero accidents at work for employees, visitors and contractors is set by the business. In all aspects of the Company's activities, the Health and Safety rules and relevant regulations must be complied with. In addition, there are a number of definitive Company Safety Procedures and together these determine the minimum standards expected by the Company. In order to achieve this, close co-operation with representatives of the relevant enforcement agencies is ensured. To ensure that the Company's objectives are achieved, documented safety management systems are employed at site and within the central functions. These include a systematic identification of hazards, assessment of the risks and the development of safe systems of work to eliminate or reduce any risks to an acceptable level. Audits and Inspections are used to monitor standards of safety management, adherence to the law and Company procedures. Knauf plants are managed through ISO 14001, ISO 9001 and BS OHSAS 18001 certified systems.



4. LCA INFORMATION

Figure 2 shows a flow diagram of the system under study. The system boundary covers A1 - A3 product stages referred as 'Raw material supply', 'Transport' and 'Manufacturing'. In addition to the manufacturing phase (modules A1-A3), this EPD contains the transport from the manufacturing to the building site (A4) and the installation into the building site (A5) as well as the End-of-life stage (de-construction and demolition as C1; transport to waste processing as C2; waste processing for reuse, recovery and/or recycling as C3; disposal as C4). Accordingly, the EPD is a cradle-to-gate declaration with options.

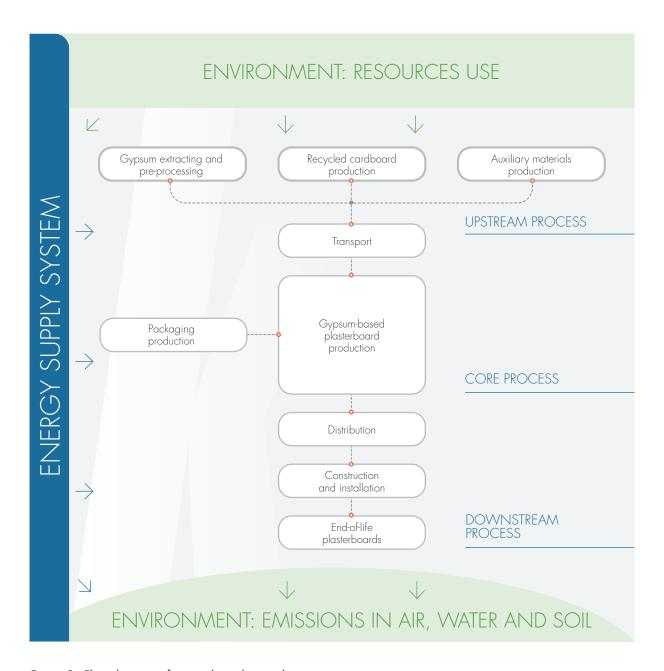


Figure 2 - Flow diagram of system boundary under assessment



The system boundaries in tabular form for all modules are shown in the Table 2 below.

Table 2 - System boundaries chosen for the LCA (X-module included in LCA. MND - module not included).

	rodu stage			ruction cess ige	Use stage							E	nd o		е	Benefits and loads beyond the system boundaries			
Raw material supply	Transport	Manufactoring	Transport from the gate to the site	Construction installation	Use	Maintenance	Repair	Replacement	Refurbishment	Operational energy use	Operational water use	De-construction demo	Transport	Waste processing	Disposal	Reuse- Recovery- Recycling- potential			
Al	A2	А3	A4	A5	B1	B2	В3	B4	B5	В6	В7	Cl	C2	C3	C4	D			
χ	Х	χ	Х	Х	MND	MND	MND	MND	MND	MND	MND	Х	Х	Χ	Х	MND			



5. LCA CALCULATION RULES

LCA calculation rules are reported in Table 3.

Table 3 - LCA calculation rules.

5.1	Functional unit/ declared unit	The declared unit is 1 m² of gypsum-based plasterboard Weights of finished gypsum-based boards: DIAMANT 12.5 mm: approx. 12.8 kg/m²
5.2	System boundaries	Cradle to gate with option: A1-A3,A4,A5,C1-C4.
5.3	Estimates and assumptions	The use stage (module B1-B7) was assumed have no impacts. The DIAMANT product has a reference service life of 50 years. This assumes that the product will last in situ with no requirements for maintenance, repair, replacement or refurbishment throughout this period. For the production of additives and packaging materials (and their disposal), generic data have been used, since their mass flow in relation to the declared unit is limited. Furthermore, these materials are common to the different plasterboard systems (and gypsum sources) under assessment. Since there is no waste processing at the end of life, modules C3 and D are not applicable. The declared plasterboards are typically disposed of as construction waste which is declared in module C4.
5.4	Cut-off rules	All major raw materials and all the essential energy is included. General cut-off criteria are given in standard EN 15804:2014 Clause 6.3.5. In compliance with these criteria, the infrastructure of the manufacturing site, small parts of the packaging and personnel related activities (travel, office operations and supplies) are excluded from the study.



5.5	Background data	All primary product data was provided by Knauf S.r.l. S.a.s Castellina Marittima plant. All secondary data was retrieved using SIMAPRO 9 software, with Ecoinvent 3.5 database.
5.6	Data quality	Primary data refer to 2018 and have been collected at Knauf S.r.l. S.a.s. plant located in Castellina Marittima (IT), whereas selected generic data have been retrieved from Ecoinvent 3.5 database and using the most updated datasets and – as far as possible- those representative for at least 5 years into the future. Moreover, as required by the General Programme Instructions, the environmental impacts associated to proxy data do not exceed 10% of the overall environmental impact from the product system. The energy mix of Knauf di Knauf S.r.l. S.a.s. Castellina Marittima plant is characterized by 61% of electricity self-produced by cogeneration and 39% by electricity purchased from an external energy company. The energy-related data from the energy supplier refer to the supplier energy mix, whereas for the production of raw materials a European energy mix has been accounted for.
5.7	Period under review	The data is representative of the manufacturing processes of 2018.
5.8	Allocations	Allocations were avoided in the calculation model.
5.9	Comparability	A comparison or an evaluation of EPD data is only possible where EN 15804 has been followed, the same building context and product-specific characteristics of performance are taken into account, and the same stages have been included in the system boundary. According to EN 15804, EPD of construction products may not be comparable if they do not comply with this standard. According to ISO 21930, EPD might not be comparable if they are from different programmes.





Description of system boundaries

This EPD evaluates the environmental impacts of 1 m² of gypsum based plasterboard from cradle to gate with options. Within the Life Cycle Assessment of the declared boards, the following processes are considered:

Product stage, A1-A3

Description of the stage

The product stage of the plasterboard products is subdivided into three modules; A1, A2 and A3 respectively "raw material supply", "transport" and "manufacturing".

A1, raw material supply

This includes raw material extraction and processing and energy production. The declared Knauf gypsum boards consist of a gypsum core, which also contains additives for easier processing and/or a fine adjustment of the respective properties of the individual boards. The natural gypsum is mainly extracted from open-cast mining in close vicinity to the manufacturing site. Natural gypsum is calcinated to stucco prior to the mixing with other components. Board liner for the covering of gypsum core is produced from recycled waste paper.

A2, transport to the manufacturer

Natural gypsum is extracted from mines close to the manufacturing sites. Accordingly, transport distances are short and trucks can be used. Further raw materials are supplied by truck from manufacturers within Italy or from neighbouring countries. Only some exceptional additives are delivered from overseas via container ship and truck to the manufacturing plant.

A3, manufacturing

The module includes the manufacture of product. Stucco and additives are suspended in water and spread on a continuous sheet of board liner (visible face, lower layer). Beforehand, the board liner is cut at the sides for edge shaping. The slurry is covered with a second sheet of board liner (back surface) in the forming station and the edges of the visible face board liner are flipped upwards. On the subsequent board line the gypsum sets continuously and the boards are dried in a multi-level drier to the permitted residual moisture level. Drying is followed by the cutting of the boards to the desired lengths. Finally, gypsum boards are piled up on bearers or reusable pallets. Apart from the reusable pallets, all other packaging materials are externally recycled/disposed of (external recycling is beyond the applied system boundaries). When recycled materials are being used, such as post-consumer recycled cardboard, burdens associated with the collection, processing and transport of these materials were included in the assessment.





Construction process stage, A4-A5

Description of the stage

The construction process is divided into 2 modules: A4, transport to the building site and A5, installation into the building.

A4, transport to the building site

The Table 4 below quantifies the parameters for transporting the product from production gate to the building site. The distance quoted is a weighted average, calculated using company information and the quantity of product transported. For the distribution of the finished products, an average scenario with EURO 4, EURO 5 and EURO 6 articulated trucks has been accounted for, based on the sale figures in Italy and Europe in the reference year. Specific data was not available for capacity utilisation or fuel consumption, therefore generic European values from Ecoinvent database have been assumed.

Table 4 - Parameters for transporting the product from production gate to the building site.

Parameter	Value (expressed per functional/declared unit)
Type of vehicle	Truck 16-32 tons. EURO4, EURO5, EURO6. Boat, freight ship
Distanceto central warehouse	374 km weighted average by truck to all markets 28 km weighted average by boat to all markets
Distance to construction site	32 km
Fuel/energy consumption	0.04L diesel fuel per tkm (truck) 0.0002L diesel fuel per tkm (boat)
Capacity utilization	70%
Bulk density of transported products	1000 kg/m³

A5, installation into the building

The plasterboard is considered installed when it is attached in its designated place in the building. The accompanying Table 5 quantifies the parameters for installing the product at the building site. All installation materials and their waste processing and packaging waste of plasterboards are included.





Table 5 - Parameters for installing the product at the building site.

Parameter	Value (expressed per functional/declared unit)
Ancillary materials for installation(specified by materials)	Jointing compound: 0.350 kg Jointing tape: 0.00065 kg (1.5 m) Screw: 0.013 kg
Water use	0.00165 m ³
Other resource use	None
Quantitative description of energy type (regional mix) and consumption during the installation process	None required
Wastage of materials on the building site before waste processing, generated by the product's installation (specified by type)	Knauf DIAMANT 12.5 mm (0.64 kg) Jointing compound: 0.0175 kg Polyethylene film: 1.43 g (waste from packaging)
Output materials (specified by type) as results ofwaste processing at the building site e.g. of collection for recycling, for energy recovery, disposal (specified by route)	Knauf DIAMANT 12.5 mm (0.64 kg), Jointing compound: 0.0175 kg to landfill Polyethylene film: 1.43 g to landfill and to energy recovery

Use stage (excluding potential savings), B1-B7

Description of the stage

The use stage is divided into the following:

- B1, use or application of the installed product;
- B2, maintenance;
- B3, repair;
- B4, replacement;
- B5, refurbishment;
- B6, operational energy use;
- B7, operational water use.

Description of scenarios and additional technical information

The product has a reference service life of 50 years. This assumes that the product will last in situ with no requirements for maintenance, repair, replacement or refurbishment throughout this period. Knauf DIAMANT plasterboard is a passive building product; therefore, it has no impact at this stage.





End-of-life stage, C1-C4

Description of the End-of-life stage

The end-of-life stage includes:

C1, de-construction, demolition

Deconstruction includes dismantling or demolition of the product from the construction.

No on-site sorting of the materials occurs.

C2, transport to waste processing

Once the product is uninstalled, the construction mixed waste is transported for 40 km to the landfill disposal.

C3, waste processing for reuse, recovery and/or recycling

Since there is no waste processing at the end of life, modules C3 and D (expressed as net impacts and benefits) are not applicable.

C4, disposal

Product residues (e.g. plasterboard scraps, jointing tapes, jointing compound) are considered to be deposited in a landfill.

Table 6 - End-of-life stage.

Parameter	Value (expressed per funcional/declared unit)
C1) Collection process specified by type	12.8 kg collected and transported by truck for landfill
C2) Assumption for scenario development (e.g. transportation)	Diesel consumption 0.04L per tkm; 40 km from demolition site to waste handle
C3) Recovery system specified by type	None
C4) Disposal specified by type	100% of waste is landfilled



6. LCA RESULTS

In following tables the environmental impacts per declared unit are reported for the environmental categories recommended by the EPD's General Programme Instruction (version 2.5 May 2015) and those indicated in PCR 2012:01 version 2.3 for Construction Products and construction services. For clarity, the results are reported subdivided by panel's thickness. The LCA results are relative expressions and do not predict impacts on category endpoints, the exceeding of thresholds, safety margins or risks. CML 2001 has been used as the impact model.

7. LCA RESULTS INTERPRETATION

The following interpretation of results is given for the Knauf DIAMANT 12.5 mm plasterboard. Product stage (modules A1-A3) is responsible for the biggest share of the environmental impact for most indicators (from 67% to 96%) except abiotic depletion potential for non-fossil resources 59%, radioactive waste disposed 38% and non-hazardous waste disposed 2%.

The distribution of finished product (transport in module A4) influence the LCA results with a medium percentage of 16%, except for global warming potential -biogenic 5%, global warming potential- land use 3%, non-hazardous waste disposed 5% and hazardous waste disposed 4%, abiotic depletion potential for non-fossil resources 35% and radioactive waste disposed 49%. By contrast, transports in modules A2 and C2 contribute only 9% at maximum.

The installation phase (module A5) has a negligible contribution to the impact categories, less than 4%. With regard to total energy consumption, the product stage (modules A1 – A3) has the highest contribution to this indicator, with a maximum percentage of 91%. Energy consumption for drying phase of the plasterboards is the main contributor to this indicator.

The same trend of results is related to the use of fresh water, where A1 – A3 modules are the main responsible of impacts, with a contribution of 78%.

The effect of disposal life cycle stage has little effect (less than 8%) on life cycle impacts, except for non-hazardous waste where the contribution of plasterboard disposal (module C4) to the overall results is 91%.

ADDITIONAL INFORMATION

Greenhouse gas emission from the use of electricity in the manufacturing phase

Electricity used in the manufacturing processes has been accounted for using the electricity mix (22.96% Renewables, 16.04% coal, 51.62% natural gas, 0.68% oil, 4.76% nuclear, 3.93% other sources) from energy supplier (for the year 2018):

Greenhouse gas emissions: 0.141 kg CO₂ eq/MJ



Table 7 - LCA results of potential environmental impact referred to the declared unit.

		DIA	ANT	12.5	mn	- El	NVII	RON	MEN	ITAL	. IMPA	CTS				
	Product stage	Constr proces stage				Use	e stc	ıge			E	nd-of-li	ife stag	je	cling	
Parameters	A1/A2/A3	A4 Transport	A5 Installation	B1 Use	B2 Maintenance	B3 Repair	B4 Replacement	B5 Refurbishment	B6 Operation energy use	B7 Operational water use	C1 Deconstruction/ demolition	C2 Transport	C3 Waste processing	C4 Disposal	D Reuse, recovery, recycling	TOTAL
Global Warming	3.24E+00	8.82E-01	6.49E-02	-	-	-	-	-	-	-	4.24E-02	4,24E-02	0	6,84E-02	-	4,34E+00
Potential (GWP) TOT - kg CO ₂ eq./DU	Global Warming Potential= Potential change in the earth's climate due to accumulation of greenhouse gases and subsequent trapping of heat from reflected sunlight that would otherwise have passed out of the earth's atmosphere. Greenhouse gas refers to several different gases including carbon dioxide (CO ₂), methane (CH ₄) and nitrous oxide (N ₂ O). For global warming potential, these gas emissions are tracked and their potencies reported in terms of equivalent units of CO ₂ . The impact category 'Global Warming' covers three sub-categories: fossil, biogenic, land use and land use change.															de (CO ₂),
Global Warming Potential (GWP) Fossil - kg CO ₂ eq./DU	3.23E+00 GWP-fossil cover mation or degrad	-	-					-	g from	the oxi	4.24E-02 dation and	4.44E-02 or reduction	0 of fossil fu	6.83E-02 els by means	of their	4.33E+00 transfor-
Global Warming Potential (GWP) biogenic - kg CO ₂ eq./DU	3.39E-03 GWP-biogenic co transformation of biomass growth	or degradatio	on (e.g. com	nbustion	n, diges	stion, co	ompost	ing, lan	ıdfilling) and (CO ₂ uptake f	rom the atm	osphere thr	ough photos	ynthesis	
Global Warming Potential (GWP) Land use - kg CO ₂ eq./DU	8.67E-03 GWP-land use ar change and land emissions).															
Ozone Depletion Potential (ODP) - kg CFC11 eq./DU	5.57E-07 Ozone Depletion ozone is caused reach the stratos	by the break	kdown of ce	rtain ch	lorine	and/or	bromir	ie conto								
Acidification	9.37E-03	2.90E-03	3.44E-04	-	-	-	-	-		-	4.09E-04	2.47E-04	0	5.84E-04	-	1.39E-02
Potential (AP) - kg SO ₂ eq./DU	Acidification Pote														l ne main	sources for
Eutrophication Potential (EP) -	1.46E-03	4.13E-04	5.20E-05	-	-	-	-	-		-	6.91E-05	3.98E-05	0	8.68E-05	-	2.12E-03
kg PO ₄ ³ - eq./DU	Eutrophication p	otential = Ex	xcessive enr	ichmen	t of wo	iters an	d conti	nental s	surface	s with r	nutrients an	d the associa	ated adverse	e biological e	effects.	
Photochemical Ozone Creation (POCP)- kg	4.09E-04 Photochemical o	1.41E-04	2.22E-05	nl react	ions h		- nhout h	- v the li	- nht ene	- eray of	8.48E-06	7.58E-06	0	2.48E-05	- drocarbo	6.13E-04
C ₂ H ₄ eq./DU	presence of sunl									igy or	ille sull. Tile	r reaction of	iiiiogeii ox	iues wiiii iiyi	шосигоо	113 111 1116
Abiotic depletion potential for non- fossil resources (elements) kg Sb eq./DU	4.57E-06 Abiotic depletion generations.	2.70E-06	3.31E-07 or non-fossil	resour	- ces (AD	-)P-elem	ents)/	- Cons	- umptio	n of no	1.42E-08 n-renewable	8.65E-08 e resources,	0 thereby low	7.81E-08 ering their a	- vailabilit	7.78E-06 y for future
Abiotic depletion potential for fossil resources (ADP-	4.81E+01	1.33E+01	7.93E-01	-		- coil f	-	-	ion of	-	6.12E-01	7.02E-01	0	1.92E+00	- lite f	6.54E+01
fossil fuels) MJ, net calorific value/DU	Abiotic depletion generations.	i porential fo	DI TOSSII reso	ources (AUP-10	SSII TUE	is) =C0	ıısumpi	1011 01 1	non-ren	iewubie resc	ources, there	by lowering	ıneır availal	JIIITY TOR	IUTUTĖ

Table 8 - LCA results of use of resources referred to the declared unit.

			DIAMA	NT	12.	5 m	m -	- RE	SO	JRC	ES USE					
	Product stage	Construc				Use	e sto	age			ı	End-of-l	ife staç	je	D Reuse, recovery, recycling	
Parameters	A1/A2/A3	A4 Transport	A5 Installation	B1 Use	B2 Maintenance	B3 Repair	B4 Replacement	B5 Refurbishment	B6 Operation energy use	B7 Operational water use	C1 Deconstruction/ demolition	C2 Transport	C3 Waste processing	C4 Disposal		TOTAL
Use of renewable primary energy excluding renewable primary energy resources used as raw materials MJ/DU	3.32E+00	2.00E-01	4.64E-02	-	-	-	-	-	-	-	3.57E-03	1.26E-02	0	5.00E-02	·	3.64E+00
Use of renewable primary energy used as raw materials MJ/DU	4.88E-04	5.24E-05	1.35E-05	-	-	-	-	-	-	-	7.40E-07	2.99E-06	0	2.41E-05	-	5.82E-04
Total use of renewable primary energy resources (primary energy and primary energy resources used as raw materials) MJ/DU	3.32E+00	2.00E-01	4.65E-02	-	-	-	-	-	-	-	3.57E-03	1.26E-02	0	5.00E-02		3.64E+00
Use of non- renewable primary energy excluding non- renewable primary energy resources used as raw materials - MJ/DU	5.06E+01	1.36E+01	8.35E-01	-	-	-	-	-	-	-	6.17E-01	7.23E-01	0	1.95E+00	-	6.83E+01
Use of non- renewable primary energy used as raw materials MJ/DU	0	0	0	-	-	-	-	-	-	-	0	0	0	0		
Total use of non-renewable primary energy resources (primary energy and primary energy resources used as raw materials) - MJ/DU	5.06E+01	1.36E+01	8.35E01	-	-	-		-	-	-	6.17E-01	7.23E-01	0	1.95E+00		6.83E+01
Use of secondary material kg/DU	4.45E-01	0	0	-	-	-	-	-	-	-	0	0	0	0	-	4.45E-01
Use of renewable secondary fuels- MJ/FU	0	0	0	-	-	-	-	-	-	-	0	0	0	0	-	0
Use of non- renewable secondary fuels - MJ/DU	0	0	0	-	-	-		-	-	-	0	0	0	0		0
Use of net fresh water m³/DU	2.02E-02	2.80E-03	5.12E-04	-	-	-	-	-	-	-	9.41E-05	1.65E-04	0	2.19E-03		2.59E-02

Table 9 - LCA results of waste categories referred to the declared unit.

	DIAMANT 12.5 mm - WASTE CATEGORIES															
	Product stage	Construction process stage				U	Jse :	staç	ge		E	ind-of-l	ery,			
Parameters	A1/A2/A3	A4 Transport	A5 Installation	B1 Use	B2 Maintenance	B3 Repair	B4 Replacement	B5 Refurbishment	B6 Operation energy use	B7 Operational water use	C1 Deconstruction/ demolition	C2 Transport	C3 Waste processing	C4 Disposal	D Reuse, recovery, recycling	TOTAL
Hazardous waste disposed kg/DU	1.76E-04	7.98E-06	2.39E-06	-	-	-	-	-	-	-	2.75E-07	3.66E-07	0	1.38E-06	-	1.88E-04
Non-hazardous (excluding inert) waste disposed kg/DU	2.27E-01	6.48E-01	3.03E-01	-	-	-	-	-	-	-	6.69E-04	6.23E-02	0	1.28E+01	-	1.40E+01
Radioactive waste disposed kg/DU	7.19E-05	9.34E-05	2.59E-06	-	-	-	-	-	-	-	4.27E-06	5.08E-06	0	1.27E-05	-	1.90E-04

The image below demonstrate the impact of each life cycle stage on 5 key parameters, producing a clear view of how each stage contributes to the overall environmental impacts of Knauf DIAMANT 12.5 mm plasterboard.





8. REFERENCES

CML2001

Life cycle assessment - an operational guideline to the ISO standards, Hrsg. Guinée, J. B., Ministry of Housing, Spatial Planning and the Environment and Centre of Environmental Science - Leiden University, Leiden (NL), 2001

General principles

EPD International (2015) General Programme Instructions for the International EPD® System. Version 2.5

LCA study

Life Cycle Assessment delle lastre in cartongesso GKB®, GKI, GKF, A-ZERO, F-ZERO, DIAMANT, KASA, FLEXILASTRA®, prodotti da Knauf di Knauf S.r.l. S.a.s. Castellina Marittima (PI), Italia (18/03/2020, Rev. 02)

PCR

PCR 2012:01 version 2.3 for Construction Products and construction services.

IVL Swedish Environmental Research Institute, Swedish Environmental Protection Agency, SP Trä.

Swedish Wood Preservation Institute, Swedisol, SCDA. Svenskt Limträ AB. SSAB (2018)

Standards:

EN 15804:2014. Sustainability of construction works - Environmental Product Declarations - Core rules for the product category of construction products.

ISO 14025:2011-10. Environmental labels and declarations - Type III environmental declarations - Principles and procedures.

BS:OHSAS 18001:2007- ISO 45001:2018. Occupational Health and Safety Management

ISO 14001:2015. Environmental management systems - Requirements with guidance for use

ISO 9001:2015. Quality management systems - Requirements

ISO 14040:2006. Environmental management - Life cycle assessment - Principles and framework

ISO 14044:2018. Environmental management - Life cycle assessment - Requirements and guidelines

For the realisation of this EPD and the LCA study, which constitutes its scientific basis, Knauf di Knauf S.r.l. S.a.s., Castellina Marittima manufacturing plant availed itself of the technical and methodological support of a research and management consulting team of Ergo s.r.l., spin off company of the Scuola Superiore Sant'Anna, coordinated by Prof. Francesco Testa.





