UNI-JET M6/12 – hinge-side accessories

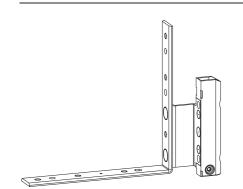
Rebate corner-hinge

GIJ

UNI-JET M6/12 – hinge-side accessories

Rebate corner-hinge





Rebate corner-hinge – without hardware groove, with turn-brake			
Item	System	PU	Order number
	12/18-9+13	50	6-36853-18-L/R-1
57M	12/20-9+13		6-36853-20-L/R-1

Compatible with hinge-side M6 – up to 130 kg sash weight

Rebate corner-hinge - without hardware groove,

Compatible with hinge-side M6 – up to 130 kg sash weight

Easy to adjust without having to remove cap due to flexible adjusting cap 9-47426 on the rebate corner-hinge

Order number

6-36851-18-L/R-1

6-36851-20-L/R-1

PU

50

without turn-brake

12/18-9+13

12/20-9+13

■ Suitable cover cap: 9-47782-00-L/R-□

(available colours refer to page 293)

(available colours refer to page 294)

Item System

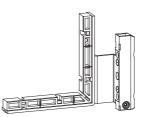
57L

1

- Suitable cover cap: 9-47782-00-L/R-□ (available colours refer to page 293)

 Easy to adjust without having to remove cap due to flexible adjusting cap 9-47426 on the rebate corner-hinge (available colours refer to page 294)

Adjustable concealed turn-brake prevents the sash from closing of its own accord (also with slight air draughts)









Rebate corner-hinge – with hardware groove, without turn-brake			
Item	System	PU	Order number
57N	12/18-9	50	6-36118-18-L/R-1
	12/20-9		6-36118-20-L/R-1
	12/18-13		6-36120-18-L/R-1
	12/20-13		6-36120-20-L/R-1

Compatible with hinge-side M6 – up to 130 kg sash weight

- Suitable cover cap: 9-47782-00-L/R-□ (available colours refer to page 293)
- Easy to adjust without having to remove cap due to flexible adjusting cap 9-47426 on the rebate corner-hinge (available colours refer to page 294)

Rebate corner-hinge – with hardware groove, with turn-brake			
Item	System	PU	Order number
570	12/18-9	50	6-36121-18-L/R-1
	12/20-9		6-36121-20-L/R-1
	12/18-13		6-36122-18-L/R-1
	12/20-13		6-36122-20-L/R-1

Compatible with hinge-side M6 – up to 130 kg sash weight

■ Suitable cover cap: 9-47782-00-L/R-□

(available colours refer to page 293)

Easy to adjust without having to remove cap due to flexible adjusting cap 9-47426 on the rebate corner-hinge (available colours refer to page 294)

Adjustable concealed turn-brake prevents the sash from closing of its own accord (also with slight air draughts)


UNI-JET M6/4 – hinge-side accessories

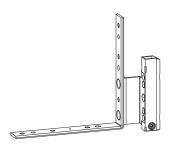
Rebate corner-hinge

GIJ

UNI-JET M6/4 – hinge-side accessories

Corner-drive rebate-hinge





Item System PU Order nu	
-	imber
4/15-8 6-36853-	15-L/R-1
57M 4/18-9+13 100 6-36853-	18-L/R-1

Compatible with hinge-side M6/4 and M6/4i – up to 130 kg sash weight

■ Suitable cover cap: 9-47782-00-L/R-□ (available colours refer to page 359)

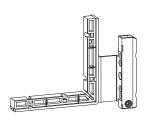
Item System

57L

4/15-8

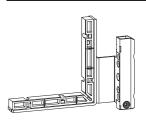
4/18-9+13

Adjustable concealed turn-brake prevents the sash from closing of its own accord (also with slight air draughts)



Rebate corner-hinge – with hardware groove, without turn-brake			
Item	System	PU	Order number
	4/15-8	50	6-36118-15-L/R-1
57N	4/18-9		6-36118-18-L/R-1
	4/18-13		6-36120-18-L/R-1

- Compatible with hinge-side M6/4 and M6/4i up to 130 kg sash weight
- Suitable cover cap: 9-47782-00-L/R-□
- (available colours refer to page 359)



Rebate corner-hinge – with hardware groove, with turn-brake			
Item	System	PU	Order number
	4/15-8		6-36121-15-L/R-1
570	4/18-9	50	6-36121-18-L/R-1
	4/18-13		6-36122-18-L/R-1

Compatible with hinge-side M6/4 and M6/4i – up to 130 kg sash weight

- Suitable cover cap: 9-47782-00-L/R-□ (available colours refer to page 359)
- Adjustable concealed turn-brake prevents the sash from closing of its own accord (also with slight air draughts)







Corner-drive rebate-hinge M6/100 – with turn-brake			
Item	System	PU	Order number
60L	4/15-8	100	6-36888-15-L/R-1
	4/18-9		6-36888-18-L/R-1
	4/18-13		6-36889-18-L/R-1

Compatible with hinge-side M6/4 and M6/4i – up to 100 kg sash weight

The corner-drive rebate-hinge combines the functions of rebate corner-hinge and corner-drive. The integrated corner-drive has the function of deflecting the hinge-side locking system around the corner at the bottom

- For arched and pitched windows
- Can only be used in sashes with circumferential 16 mm hardware groove
- Suitable cover cap: 9-47782-00-L/R-□ (available colours refer to page 359)
- Adjustable concealed turn-brake prevents the sash from closing of its own accord (also with slight air draughts)